

Disclaimer



These materials have been prepared by PT Adaro Minerals Indonesia Tbk (the "Company") and have not been independently verified. No representation or warranty, expressed or implied, is made and no reliance should be placed on the accuracy, fairness or completeness of the information presented or contained in these materials. The Company or any of its affiliates, advisers or representatives accepts no liability whatsoever for any loss howsoever arising from any information presented or contained in these materials. The information presented or contained in these materials is subject to change without notice and its accuracy is not guaranteed.

These materials contain statements that constitute forward-looking statements. These statements include descriptions regarding the intent, belief or current expectations of the Company or its officers with respect to the consolidated results of operations and financial condition of the Company. These statements can be recognized by the use of words such as "expects," "plan," "will," "estimates," "projects," "intends," or words of similar meaning. Such forward-looking statements are not guarantees of future performance and involve risks and uncertainties, and actual results may differ from those in the forward-looking statements as a result of various factors and assumptions. The Company has no obligation and does not undertake to revise forward-looking statements to reflect future events or circumstances.

These materials are for information purposes only and do not constitute or form part of an offer, solicitation or invitation of any offer to buy or subscribe for any securities of the Company, in any jurisdiction, nor should it or any part of it form the basis of, or be relied upon in any connection with, any contract, commitment or investment decision whatsoever. Any decision to purchase or subscribe for any securities of the Company should be made after seeking appropriate professional advice.





Business Overview

PT Adaro Minerals Indonesia Tbk at a Glance



Indonesia's top metallurgical coal producer, with an industry-leading cost structure and growing client base. Currently developing an aluminium smelter at the industrial park in North Kalimantan, as our first step in supporting Indonesia's downstream initiatives.



Large coal reserves and resources, supporting long-term sustainable growth. Coal reserves: 173 Mt. Coal resources: 975.6 Mt.*



Strong demand profile from blue-chip steel companies. Customers are primarily from Asian countries including Japan, China, India, South Korea, and Indonesia.



Offers coal **supply diversification** for customers and close proximity to key markets, reducing transportation times and enabling a **competitive cost** structure.



Consistent sales volume growth, aiming to reach 5.6 – 6.1 Mt in 2025.

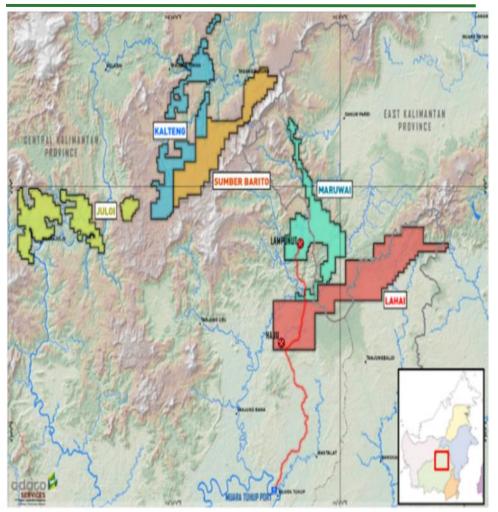


Developing an aluminium smelter project, with planned **total capacity of up to 1.5 Mt**, supporting the Indonesian government's downstream initiatives for batteries and the electric vehicle ecosystem.

Company Overview



CCoWs Locations



Resources and Reserves

Company / Locality	Total Coal Reserves (Mt)	Total Coal Resources (Mt)	Compliance Standard
Lahai Coal - Haju (Metallurgical)	2.0	4.0	JORC
Maruwai Coal - Lampunut (Metallurgical)	92.2	101.4	JORC
Juloi Coal - Juloi Northwest (Metallurgical)	-	629.9	JORC
Juloi Coal - Bumbun (Metallurgical)	55.5	174.5	JORC
Kalteng Coal - Luon (Metallurgical)	17.7	50.9	JORC
Sumber Barito Coal - Dahlia Arwana (Metallurgical)	5.6	15.0	JORC
TOTAL	173.0	975.6	

Supply Chain: from Coal Terminal to Vessel Loading Points







Barge-to-Vessel (Taboneo)

- Safe for loading for a wide range of vessel sizes
- Floating Office at Permata Barito



Barge-to-Barge

 Barge-to-Barge transfers are done at Taboneo and North Kelanis using floating crane



Indonesia Bulk Terminal

- Located at Pulau Laut Southeastern coast of South Kalimantan.
- 11 Mtpa capacity
- Up to 82kt DWT
- Dedicated stockpiles of 640kt

Established Infrastructure to Ensure Operational Excellence



Lampunut Coal Handling and Processing Plant



WASHING – 3 Process Circuit







- One of the largest CHPPs in Indonesia in terms of capacity
- Reduces ash from 12% ad to 4.5% ad



Our ongoing Investment in Facilities and Infrastructure







We continue advancing our infrastructure projects to support higher volume target. Our hauling road upgrade project continue to progress, along with the construction of our second barge loading conveyor.





We completed the construction of additional fuel storage tanks with capacity of 2x1,500KL and 4x1,500KL in Lampunut and Tuhup, as well as the 400 beds new Tuhup camp in 2024.

Aluminium Smelter in Kaltara Industrial Park



Scope of project is up to 1.5 Mt of aluminium production





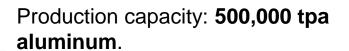




Power generation will likely be a hybrid of coal and renewables.

Additional capacity of up to 500,000 tpa of Green Aluminum. We plan for this to be powered by hydro.





Progress of Aluminium Smelter

Aluminium smelter:

• In 4Q24, the construction on aluminium smelter area focused on the foundation and steel structure erection for anode and electrolysis plant.

Jetty:

- The construction of the raw material berthing area has been completed in 4Q24.
- The installment of the conveyor belt structure and office building are still in progress.

Supporting facilities:

 The building foundation and upper structure work for the permanent dormitory are still in progress.





Solid HSE Performance





Indicator	MC & LC	KAI
LTIFR	0.35	0.06
SR	376.90	0.71

ADMR implements zero accident mindset which emphasizes on continuous improvements in safety SOPs to improve workers' behavior.

PT KAI continues its construction progress while consistently emphasizing health and safety governance for each operational activity.

Corporate Social Responsibility







- As part of AlamTri Group, ADMR adopt AlamTri's corporate social responsibility (CSR) vision, focusing on five main areas: economy, education, health, socio-cultural, and environment.
- CSR activities present the opportunities for the company to communicate, interact, and get closer to the communities, to obtain first-hand information to help identify the main gaps for enhancing the living standard in the surrounding communities.



Metallurgical Coal Prices

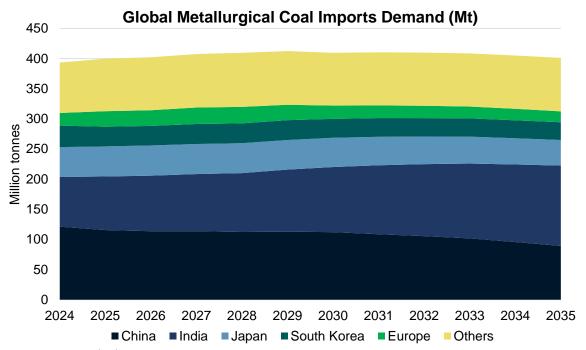


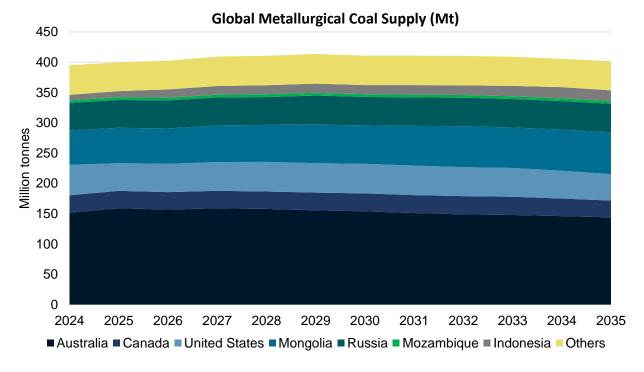


The average price of premium low-volatile (PLV) hard coking coal (HCC) FOB Australia in 2024 declined 19% y-o-y to approximately US\$240/t. The lacklustre demand from China mainly drove the downturn in metallurgical coal prices.

Seaborne Metallurgical Coal Demand and Supply Outlook







Source: McCloskey

Demand growth, particularly from India and Southeast Asia, is expected to support a balanced supply and demand.

- The long-term outlook shows a positive and stable growth in demand, which positions Indonesia for sustained growth in both domestic and international markets.
- Demand:
 - China continues to be the main steel producer, although India's steel production capacity is expected to surpass China's starting in 2030.
 - India's implementation of import restrictions on metallurgical coke signals a shift in trade dynamics, with expectations of a significant increase in metallurgical coal imports.
 - India remains a key driver of metallurgical coal demand, with major steelmakers—including Tata Steel, JSW, JSPL, and ArcelorMittal Nippon Steel (AMNS)—pursuing ambitious blast furnace expansions. These developments will further bolster the country's metallurgical coal consumption, creating opportunities for global exporters, including Indonesia
- Supply:
 - Australia continues to be the main supplier in the seaborne market, but supply growth is expected to face limitations, with periodic mine closures impacting availability later in the decade.
 - Russian supply is expected to remain constrained due to logistical challenges and geopolitical sanctions.



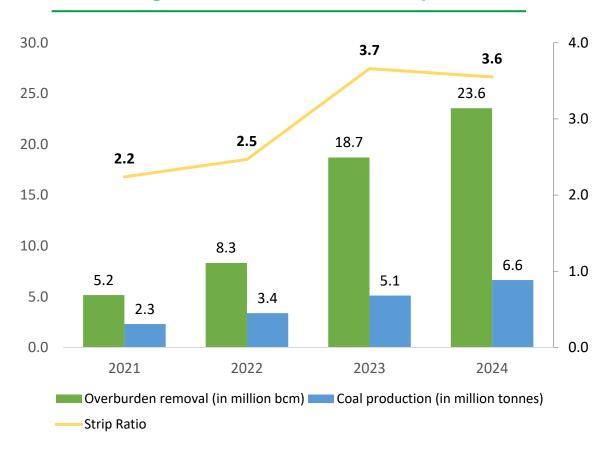


Operational & Financial Highlight

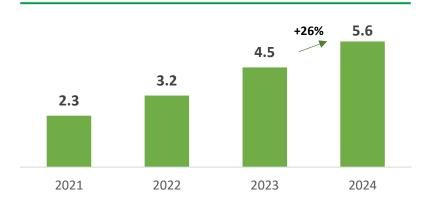
Strong Production & Sales



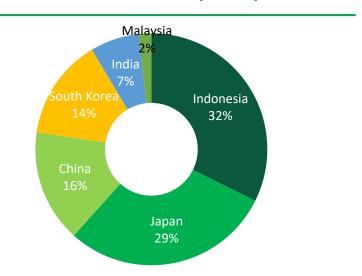
Growing Production with Low Strip Ratio



Expanding Sales Volume (Mt)



Broad Market Demand (FY24)



Financial Summary



OPERATIONAL PERFORMANCE	FY24	FY23	% Change	
Production (Mt)	6.6	5.1	30%	
OB removal (Mbcm)	23.6	18.7	26%	
Sales (Mt)	5.6	4.5	26%	
FINANCIAL PERFORMANCE (in US\$ million, except Earning per share)	FY24	FY23	% Change	
Net revenue	1,154.2	1,086.0	6%	
Gross profit	577.8	583.2	15%	
Net profit	434.8	440.8	(1%)	
Operating Income	540.3	574.6	(6%)	
Core earnings	445.4	421.0	6%	
Operational EBITDA	580.0	573.5	1%	
Interest-bearing debt	295.8	420.7	(30%)	
Net debt (cash)	(316.8)	(165.7)	91%	
Capital expenditure	405.7	134.0	203%	
Cash	612.6	586.4	4%	
Free cash flow	155.8	194.6	(20%)	
Earnings per share (full amount)	0.0107	0.0108	(1%)	

Key Metrics



FINANCIAL RATIO	FY24	FY23	% Change
Gross profit margin	50.1%	53.7%	(4%)
Net profit margin	37.7%	40.6%	(2.9%)
Operating margin	46.8%	52.9%	(6%)
Operational EBITDA margin	50.3%	52.8%	(3%)
Net debt (cash) to equity (x)	(0.21)	(0.16)	32%
Net debt (cash) to last 12 months Operational EBITDA (x)	(0.55)	(0.29)	89%
Cash from operations to capex (x)	1.29	2.21	(42%)

FY25 Guidance

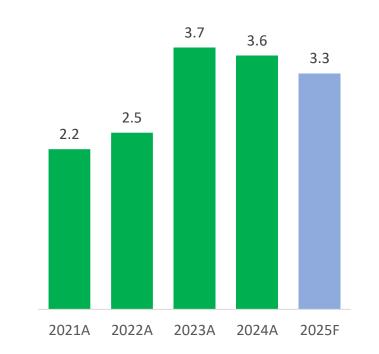


Sales Volume (in Mt)



Capital Expenditure (in \$ million)







Conclusions and Takeaways



- ADMR's competitive strengths include: (i) a large coal reserves and resources, (ii) premium product quality, (iii) a growing client base amongst blue-chip steel companies, and (iv) industry-leading cost structure.
- Production volume in FY24 reached 6.63 Mt, up 30% year-on-year. Sales volume reached 5.62 Mt, reflecting a 26% year-on-year increase.
- Capital expenditure in FY24 reached \$405.7 million as we advanced construction of PT Kalimantan Aluminium Industry's (KAI) aluminium smelter whilst infrastructure projects at PT Maruwai Coal (MC) continue to progress.



Thank You